75-lb Capacity OPL Dryer

Standard Features:

- 75-lb. capacity
- 22.40 cu. ft basket volume
- 204,000 Btu/hr heat input, 1,200 cfm airflow
- Radial Airflow
- Steel door with gasketless glass
- 10" diameter vent connection
- Fits though standard 36" door
- Extra wide 44 1/2" diameter drum for excellent air circulation and drying
- Large 31 3/8" door
- Fits through a standard 36" door
- Available in gas and electric heat

Optional Features:

- Stainless steel front, cabinet & basket
- Reversing basket
- F.S.S.(Fire Suppression System)



M78 OPL Dryer

Why Purchase Milnor M78?

Engineer Driven Design That is Built to Last

Our dryers showcase an engineer-driven approach to design. Bearings are permanently lubricated on the motor and drive system. There are no chains used; rather, we use V-belts and pulleys for smooth, quiet, and trouble free operation. Our dryer cabinets are electrostatically powder-painted inside and out then baked at 420-degrees fahrenheit before final assembly ensuring the hardest surface and the longest lasting finish in the industry.

Rugged Steel Door with Gasketless Door Glass

Our dryer doors are one solid piece of steel with gasketless glass. This eliminates the issue of glass falling out due to wear and tear on rubber gaskets that some manufacturers use to secure their glass. The security and durability that gasketless glass provides is essential to longevity.

Easy-to-Read, Multilingual Controls

Our dryers were one of the first computer operated dryers on the market and we continue to apply innovative technology to dryer operation. Our accessible design, easy-to-read LED screens and our user friendly multilingual interface positions Milnor as a leader in the laundry industry.

Your local Milnor independent authorized distributor



75 lbs. (34.02 kg) 44-1/2" (113.03 cm) 24-7/8" (63.20 cm) 22.40 cu ft (634.30 L) 1 hp* (0.75 kW) N/A	
24-7/8" (63.20 cm) 22.40 cu ft (634.30 L) 1 hp* (0.75 kW) N/A	
22.40 cu ft (634.30 L) 1 hp* (0.75 kW) N/A	
1 hp* (0.75 kW) N/A	
N/A	
31-3/8" (79.71 cm)	
31-3/8" (79.71 cm)	
31" (78.74 cm)	
3/4"-11.5 NH (North America) 3/4" B.S.P.T. (Outside North America)	
10 / 20	
25 / 27	
46-3/16"" (117.3 cm)	
35" (88.9 cm)	
84-5/16" (214.2 cm)	
1,200 cfm (33.98 cmm) 1,000 cfm (28.32 cmm)	
10" (25.40 cm)	
888 lbs (402.79 kg) 938 lbs (425.47 kg) 204,000 btu/hr (51,407 kcal/hr) 3/4" F.N.P.T. 3/4" B.S.P.T.	
888 lbs (402.79 kg) 938 lbs (425.47 kg)	

WIRE SERVICE

3

4*

4*

4*

SERVICE VOLTAGE

208

208

480

208

220

230

240

380

400

416

460

480

3ø

Specifications in parentheses are metric equivalents.

* For single-phase (1ø) dryers use 1 motor: 1 hp drive/fan. For three-phase (3ø) non-reversing dryers use 1 motor: 1 hp drive/fan and for three-phase (3ø) reversing dryers use 2 motors: 1 hp fan and 1/2 hp drive.

Electrical Service Specifications

24 kW Electric

30 kW Electric

36 kW Electric

71

39

105

84

92

44

46

APPROX AMP DRAW 60 Hz

50 Hz

39

88

48

51

53

46

CIRCUIT BREAKER

90

50

150

125

125

70

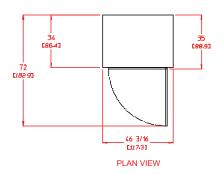
70

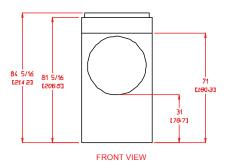
70

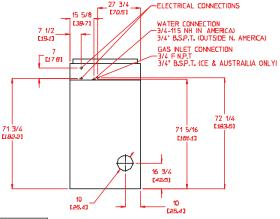
60

60

Electrical Service Specifications						
GAS						
SERVICE VOLTAGE	PHASE WIRE SERVICE	APPROX A	MP DRAW	CIRCUIT		
		SERVICE	60 Hz	50 Hz	BREAKER	
120	1ø	2	13.0		20	
208	1ø	2	7.6		15	
220	1ø	2	6.3		15	
230	1ø	2		8.0	15	
240	1ø	2	7.0		15	
208	3ø	3	4.7		15	
220	3ø	3	4.9		15	
240	3ø	3	4.9		15	
460	3ø	3	2.8		15	
480	3ø	3	2.8		15	







REAR VIEW

